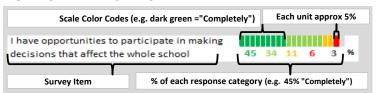
# **MOVING EVEREST**

# MY VOICE, MY SCHOOL Parent/Guardian Survey 2017 Report

#### **HOW TO READ THIS REPORT**



#### **MEASURE SCORES**

- Scores are calculated by aggregating the response items in that measure, giving more weight to those reponse items that are harder to agree with.
- Because schools are compared to other schools in the district, performance may be labeled "weak" despite having a majority of positive responses to individual items.

# SCORE SCALE 80-100 VERY STRONG 60-79 STRONG 40-59 NEUTRAL 20-39 WEAK

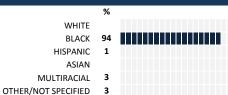
0-19 VERY WEAK

#### **RESPONSE RATE**

# My School's Response Rate 32%

- Results not reported for schools with a response rate less than 30%.
- Response rate estimated by dividing the school's April 2016 enrollment by total number of children parents report having at the school.

# **SURVEYED PARENT RACE**



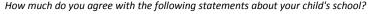
## SCHOOL RECOMMENDATION

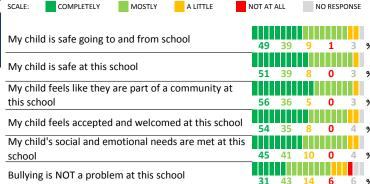
How likely are parents to recommend this school, on a scale of 1 to 10?

My School's Average Score

8.8

### **SCHOOL SAFETY**

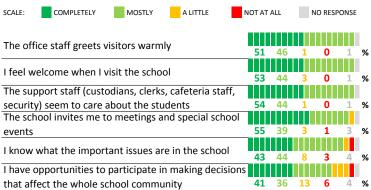




# SCHOOL COMMUNITY

My School's Score	45	NEUTRAL
-------------------	----	---------

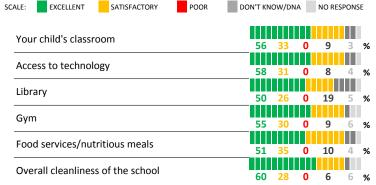
How much do you agree with the following statements about your child's  $\$ school?



# **QUALITY OF FACILITIES**

My School's Score	75	STRONG
-------------------	----	--------

How would you rate the quality of the following facilities at your school?



# **PARENT-TEACHER PARTNERSHIP**

My School's Score	22	WEAK

,						
How much do you agree with the following statements about your child's						
teacher?						
SCALE: COMPLETELY MOSTLY A LITTLE	NOT AT	OT AT ALL NO RESPONSE				
The teacher(s) respects me						
	58	36	4	0	3	%
The teacher(s) does his or her best to help my child	d li					
learn	55	38	5	0	3	%
The teacher(s) always has my child's best interest i	n 📗					
mind	55	39	4	0	3	%
I am comfortable sharing my concerns with this						
teacher(s)	56	35	6	0	3	%
My child can learn a lot from this teacher(s)						
My child can learn a lot from this teacher(s)		35	4	0	4	%
My child will be more successful as an adult because	se					
of this teacher(s)	54	40	4	0	3	%
The teacher(s) let me know what they are working						
on in class	49	38	11	0	3	%
The teacher(s) contacts me personally to discuss m	ıy					
child (strengths, weaknesses)	44	41	6	6	3	%
The teacher(s) provides suggestions for how to						
support my child in school	50	33	13	1	4	%

# **ADDITIONAL ITEMS**

	SCALE:	COMPLETELY	MOSTLY	A LITTLE	NOT AT	ALL	NO RES	PONSI	E
ó									
	I'm happy with my child's summer learning								
ó	opportur	nities.			40	48 6	1	5	%
	I feel like grading practices in this school are fair								
ó	Treer like grading practices in this school are fail			45	48 5	0	3	%	
	The child	dren at this scho	nal respect th	e school st:	aff				
ó	THE CHIL	ii eii at tiiis sciic	or respect til	e scrioor ste	44	50 3	0	4	%
	School ID -	400178	Networ	rk - Charter					

